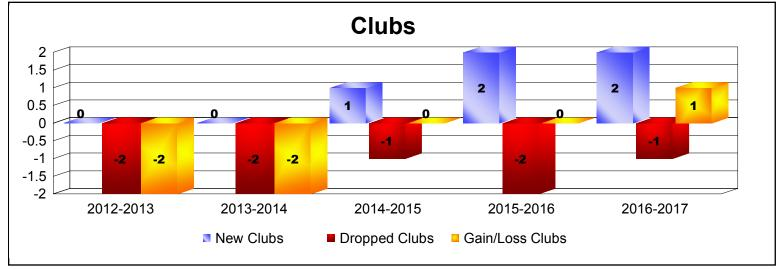
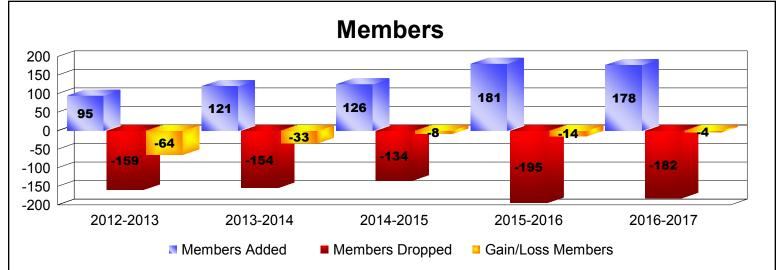
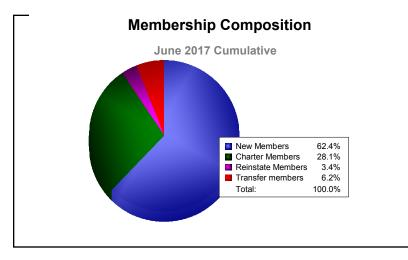
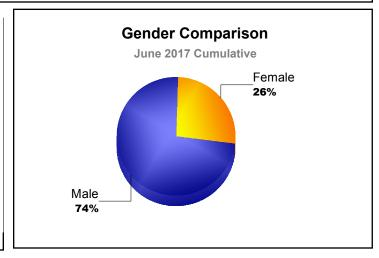
District 20 N As of June 2017 Cumulative

Year	New Clubs	Dropped Clubs	Gain/ Loss Clubs	New Members	Charter Members	Reinstate Members	Transfer Members	Total Member Added	Total Members Dropped	Gain/ Loss Members
2012-2013	0	-2	-2	78	1	10	6	95	-159	-64
2013-2014	0	-2	-2	100	2	13	6	121	-154	-33
2014-2015	1	-1	0	81	23	14	8	126	-134	-8
2015-2016	2	-2	0	123	46	5	7	181	-195	-14
2016-2017	2	-1	1	111	50	6	11	178	-182	-4
Average	1	-2	-1	99	24	10	8	140	-165	-25









MBR0065 Page 1 of 1 7/21/2017 12:48:32PM